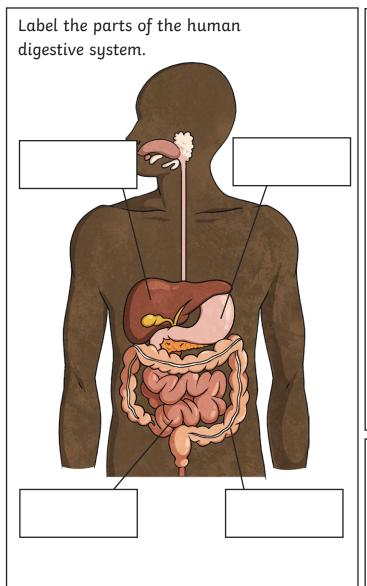
Year 4 Animals Including Humans Revision Mat



Match the part of the digestive system to the job that it does.

gall bladder

oesophagus

liver

stomach

a muscle where food is broken down by acids and enzymes

stores hile

the tube that connects the mouth to the stomach

produces bile that helps digestion and absorbs fats

Sequence the following parts correctly to show the order in which they work in the digestive system.

small intestine

rectum

tonque

large intestine

stomach

oesophagus

Read the clues then fill in the missing letters to reveal vocabulary connected to the digestive system.

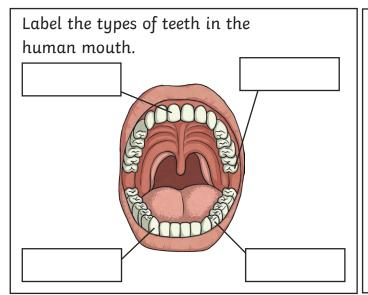
This produces the substance that softens food in the mouth. s_l_v_r_ q_a_d

This is made up of gastric juices and broken-down food. c_y_e

An organ in the mouth. _o_g_e

A liquid that helps digestion. _i_e

Year 4 Animals Including Humans Revision Mat



Draw a line from the type of tooth to its function.

molar

premolar

incisor

canine

biting and cutting food

holding and crushing food

ripping and tearing food

chewing and grinding food Here is a food chain.



What do the arrows show?

Here is a food chain. Draw different coloured arrows from each label to the living things in the food chain. Some living things may have more than one label.



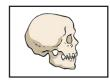
producer

prey

predator

consumer

Draw a line to match the animal skull with the living thing it belongs to.



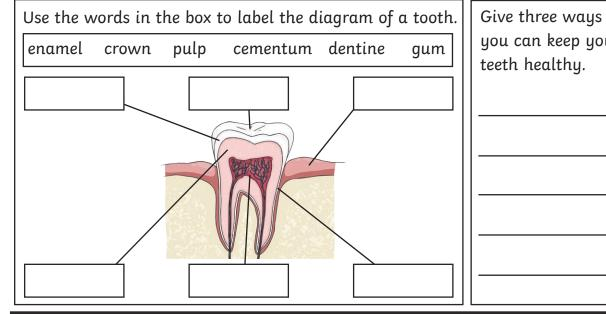




elephant (herbivore)

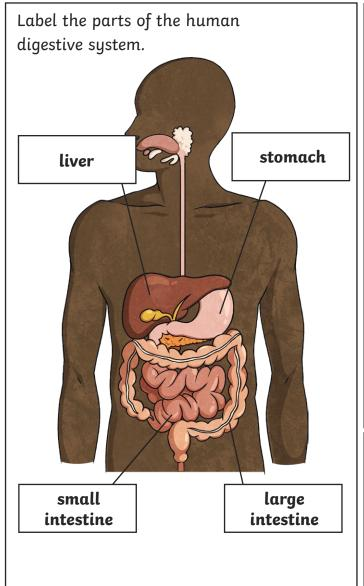
human (omnivore)

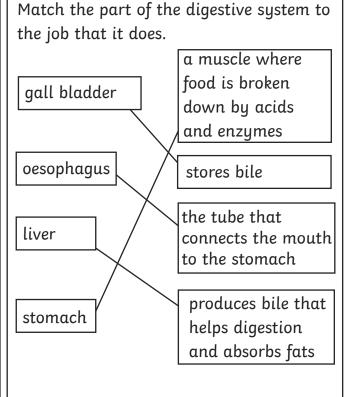
lion (carnivore)



you can keep your teeth healthy.

Year 4 Animals Including Humans Revision Mat Answers





Sequence the following parts correctly to show the order in which they work in the digestive system.

Small intestine rectum tongue

large intestine stomach oesophagus

1. tongue

2. oesophagus

3. stomach

4. small intestine

5. large intestine

6. rectum

Read the clues then fill in the missing letters to reveal vocabulary connected to the digestive system.

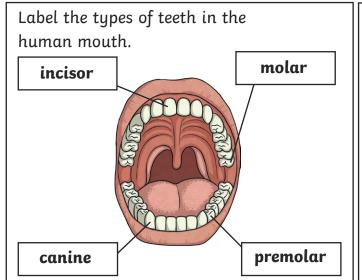
This produces the substance that softens food in the mouth. $s\underline{a}l\underline{i}v\underline{a}r\underline{y}$ $g\underline{l}a\underline{n}d$ This is made up of gastric juices and broken-down food. $c\underline{h}y\underline{m}e$

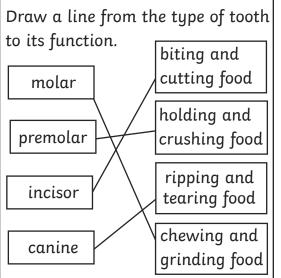
An organ in the mouth. $\mathbf{t} \circ \mathbf{n} g \mathbf{u} e$

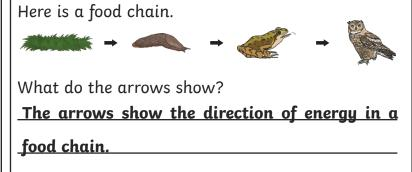
A liquid that helps digestion. $\underline{\mathbf{b}}$ i $\underline{\mathbf{l}}$ e



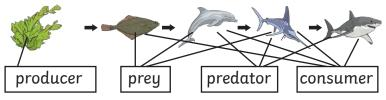
Year 4 Animals Including Humans Revision Mat Answers

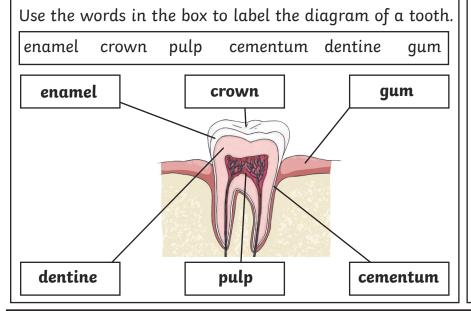






Here is a food chain. Draw different coloured arrows from each label to the living things in the food chain. Some living things may have more than one label.





Give three ways you can keep your teeth healthy.

Brush your teeth at least twice a day. Use fluoride toothpaste. Limit the intake of sugary foods and drink. Visit the dentist regularly.

Draw a line to match the animal skull with the living thing it belongs to.

